Beach Handball Coaches' Course LEVEL 2 OFFENSIVE SYSTEMS ANALISYS

Tamás Neukum EHF Beach Handball Lecturer 01 - 04 November, Catania/ITA

START FROM BASIC

Techniques + Physical abilities TACTICS



Without techniques and physical abilities tactics do not work!

DON'T FORGET TO ADOPT TACTICS TO YOUR PLAYERS' AND TEAM'S SKILLS!

CREATE YOUR OWN STRATEGY

COACH

CREATE A FRAME



CREATE YOUR OWN STARTEGY

PLAYERS (OUR ARTISTS)

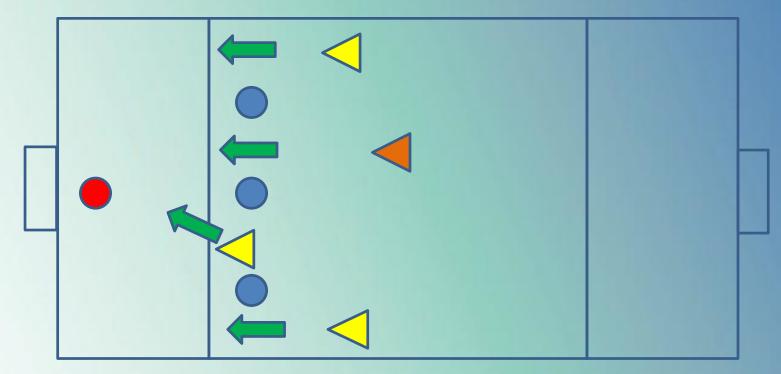




...REALIZIED THE PICTURE

Aim of offence (vs. indoor)

- 1. scoring of a 2-point goal
- goalkeeper direct goal
- specialist
- inflight or spin shot
- 2. scoring of goal
- depends on strategy







OFFENCE

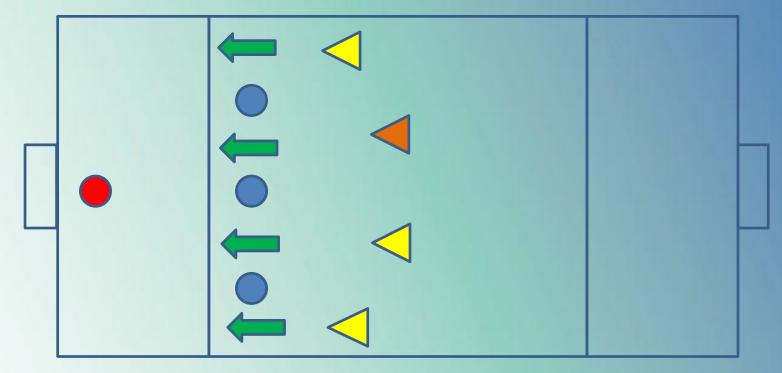


TM © EHF 2012 Beach Handball Commission

OFFENCE

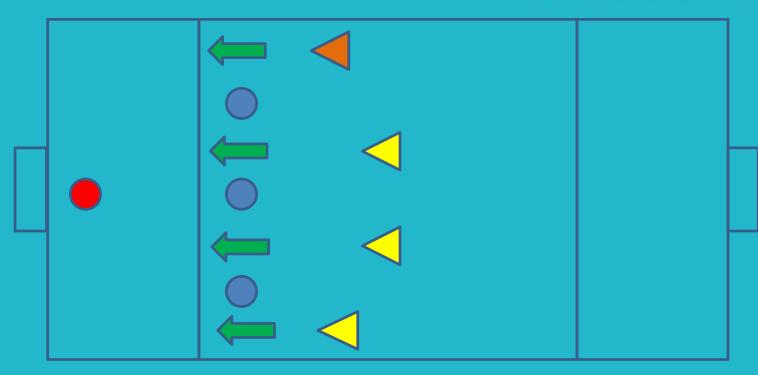
Requirements of individual skills:

- specialist
- line player
- wing players

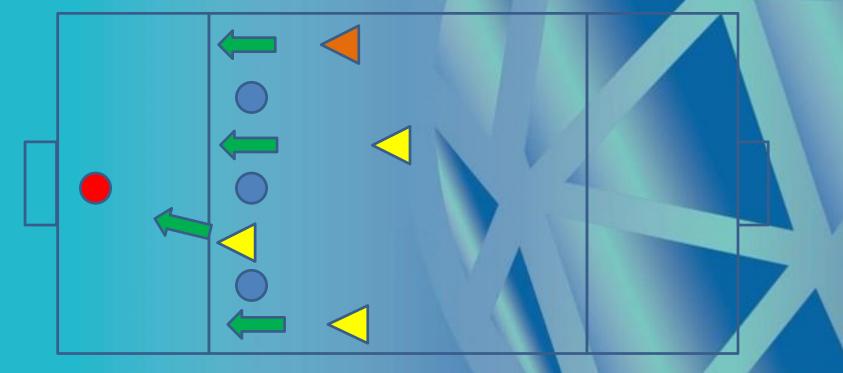








OFFENCE



TM © EHF 2012 Beach Handball Commission













OFFENCE

Requirements of individual skills:

- specialist
- line player
- wing players

Numerical superiority



Numerical inferiority

- What we have to do for the advanteges?
- How we can combine with the special Beach Handball rules?

OFFENCE

ONE POINTER



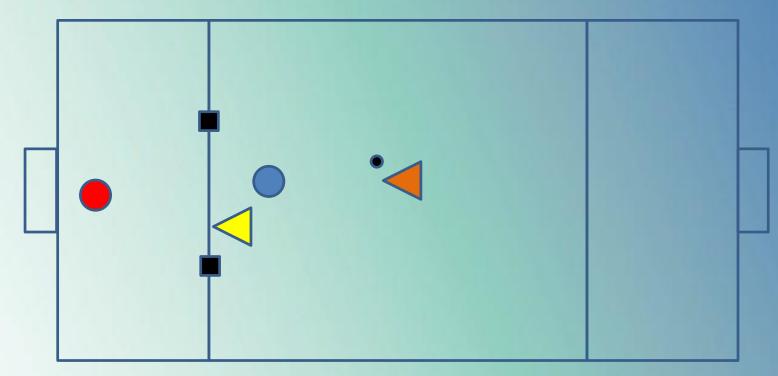
- The effeciency of the team strongly depends on the movements without the ball. (Permanent pressure for the defenders, speed before the shot.)
- During all of the trainings the coaches have to force the players to learn the right movements (direction and distance).
- The movements require special physical stamina/endurance, because to start and change direction with adequate speed is more difficult than on a firm surface.
- Basic movements are very important because they prepare and define the opportunities for and the quality of the shots.



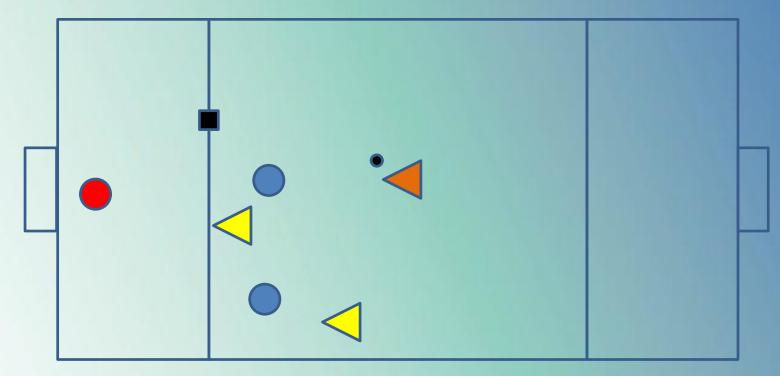
Teaching attack tactics:

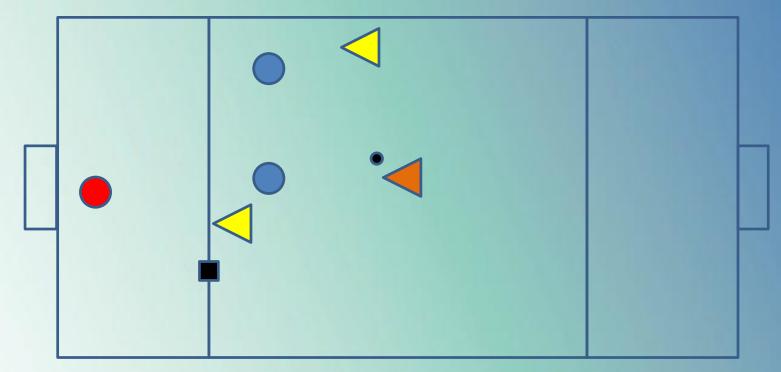
- 2 against 1 (focusing on decision maker)
- 3 against 2 (all alternatives)
- 4 against 3 (looking for all solutions with active defenders)

DO YOU AGREE?









I wish you "FUNTASTIC" Beach Handball

umo

imag