



# EHF/Swiss Timing Handball EURO Scouting Manual

# Overview on Match/Cumulative Stats Data and Interpretation

Key:									
G/S	Goals/Shots	G/Att	Goals/Attacks	%	Efficiency	TP	Time Played	MP	Matches Played
7mP	7m Penalty Shots	7m%	7mP Efficiency	9m	9m Shots	6mC	6m Centre Shots	Wing	Wing Shots
FB	Fast Breaks	ind. FB	individual Fast Breaks	BT	Breakthroughs	AS	Assists	R7	Received 7m Fouls
TO	Turnover Handlings	TF	Technical Faults	RTF	Technical Rule Faults	ST	Steals	BS	Blocked Shots
P7	Committed 7m Fouls	S/S	Saves/Shots	YC	Yellow Cards	RC	Red Cards	2Min	2 Minute Suspensions
2+2	2+2 Minute Suspensions	EX	Exclusions	BAN	Bans	PR	Preliminary Round	MR	Main Round
PL	Placement Match	SF	Semi Final	BM	Bronze Medal Match	GM	Gold Medal Match		

<sup>\*</sup>displayed on stats documents

# 1. Goal Efficiency (Player/Team)

<u>Abbreviation</u>	<u>Parameter</u>	<u>Definition</u>
G	goals	all goals scored correctly during the match (individual shots)/during the tournament (cumulative shots)
S	shots	all throwing attempts which are blocked, at the post, missing the goal or scoring a goal during the match/during the tournament
Att	attacks	offensive team actions in ball possession
%	efficiency	percentage of shots that resulted in a goal
TP	time played	total playing-time per match/throughout the tournament
MP	matches played	total matches played throughout the tournament
		Parameters scouted
G/S		goals in relation to shots
G/Att		goals in relation to attacks
%		percentage of shot efficiency
TP		time played
MP		matches played

## 2. Shots

Abbreviation 7mP	Parameter 7 metre penalty shots	<u>Definition</u> penalty shots from 7m line
9m	9 metre shots	shots from a backcourt player over or through the defence shots from a backcourt player after a breakthrough but with another defence player in front of the shot

6mC	6 metre centre shots	degree angle from the left and right
Wing	wing shots	shots inside an angle of 45 degrees left and right without a defence player in front (piston movement)
		Parameters scouted/displayed:
7mP		7 metre penalty shots
7m%		efficiency of the 7m penalty shots in percent
9m		9 metre shots
6mC		6 metre centre shots
Wing		wing shots

# 3. Fast Breaks

<b>Abbreviation</b>	<u>Parameter</u>	<u>Definitions</u>
FB	fast breaks	all throwing attempts which are blocked, on the post, missing the goal or scoring a goal in fast break (until defence is organised)
ind. FB	individual fast breaks	single fast breaks, not more than 2 players included, most part of fast break attacks
BT	breakthroughs	throws from the backcourt players after breakthrough in the 9m zone without a defence player in front throws from the pivot after 1:1 situation with subsequent throw throws from the left back/right back after breaking through a 1:1 situation  Parameters scouted/displayed
FB		fast breaks
ind. FB BT		individual fast breaks breakthroughs

# 4. Offence Actions

<b>Abbreviation</b>	<u>Parameter</u>	<u>Definitions</u>
AS	assists	last passes to successful goal shots or 7m receiving
R7	received 7m	received fouls that required a 7m penalty shot
	fouls	
TO	turnover	losing ball possession (sum total TF/RTF)
TF	technical ball	mistakes in passing/receiving the ball
	handling	
	faults	
RTF	technical rule	offence fouls, double dribblings, enters of goal area, foot,
	faults	steps
		Parameters scouted/displayed
AS		assists
R7		received 7m fouls

TO

turnover handlings technical ball handling faults technical rule faults TF

RTF

## 5. Defence Actions

<u>Abbreviation</u>	<u>Parameter</u>	<u>Definitions</u>
ST	steals	correct steals of the ball during dribbling or pass interceptions
BS	blocked shots	defence block given to the defence player blocking a shot of an attacker
P7	committed penalty fouls	committed fouls that require a 7m penalty shot
		Parameters scouted/displayed
ST		steals
BS		blocked shots
P7		committed penalty fouls

# 6. Goalkeeper

<u>Abbreviation</u>	<u>Parameter</u>	<u>Definitions</u>
S(aves)	saves	number of all saved shots
S(hots)	shots	number of received shots, except shots that missed the goal and post shots
7mP	7 metre penalty saves	all saved 7m penalty shots
6mC	6 metre centre saves	all kept shots-/all received shots from 6m line centre
	wing saves	all kept shots-/all received shots from 6m line centre
BT	breakthrough saves	all kept shots-/ all received shots after break through
FB	fast break saves	all kept shots-/all received shots after fast break
	9 metre saves	all kept shots-/all received shots from outside 9m area
	near saves	all kept shots from 6m line (incl. wing, 6mC, BT)
		Parameters scouted/displayed
S/S		saves in relation to shots
% 7mP		percentage of saved shots out of received shots 7 metre penalty saves
7m%		percentage of saved 7m penalty saves out of all 7m penalty shots
6mC		6 metre centre saves
Wing		wing saves
BT		breakthrough saves
FB		fast break saves
9m		9 metre saves
9m%		percentage of 9 metre saves out of all 9 metre shots

NS near saves

percentage of near saves out of all shots from 6m line (incl. wing, 6mC, BT) NS%

## 7. Punishments

<u>Abbreviation</u>	<u>Parameter</u>	<u>Definitions</u>
YC	yellow cards	warnings before disqualifications
RC	red cards	disqualifications
2Min	two minute suspensions	player has to leave the court for two minutes (see hand signal 14)
2+2	additional two minute suspensions	for unsportsmanlike conduct – further reduction of the team – 1 more player for 2 minutes
EX	exclusions	player is sent off the court for an assault (see hand signal 15)
BAN	bans	player banned for a certain number of matches due to disciplinary case
		Parameters scouted/displayed
YC		yellow cards
RC		red cards
2Min		two minutes suspensions
2+2		additional two minute suspensions
EX		exclusions
BAN		bans

## 8. EURO Tournament Phases

<b>Abbreviation</b>	<u>Parameter</u>	<u>Definitions</u>
PR	preliminary round	matches 1 to 3 in the preliminary round
MR	main round	matches 4 to 6 in the main round
PL	placement match	placement match 5/6 or 7/8
SF	semi finals	match MR A <sub>1</sub> :B <sub>2</sub> and MR B <sub>1</sub> :A <sub>2</sub>
BM	bronze medal match	match 3/4
GM	gold medal match	match 1/2
		Parameters scouted/displayed
PR		preliminary round
MR		main round
PL		placement match
SF		semi finals
BM		bronze medal match
GM		gold medal match



## 8th MEN'S EUROPEAN HANDBALL CHAMPIONSHIP

#### **EURO2008**



## **Cumulative Statistics**

## DEN - Denmark After 8 Matches

Coach: WILBEK Ulrik Time outs: 11

		М		Total				All	Goals /	Shots				Pun	ishm	ents	;		Offe	nce	D	efen	ce	
No	Name	Р	Goals	Shots	%	7mP	7m%	6mC	Wing	ВТ	FB	9m	YC	RC	2M	2+2	EX	AS	R7	TO/TF	ST	BS	<b>P</b> 7	TP
1	HVIDT Kasper	8																						7:51:02
3	AAGAARD Mikkel H.	5	4	9	44				3/6		0/2	1/1						7	1	/ 4	1		2	2:00:35
4	BOESEN Lasse M.	8	41	76	54	0/1	0	1/2	3/5	2/2	2/2	33/64			1			18	2	1/2	2	2	1	3:43:13
6	JØRGENSEN Lars T.	8	4	4	100					2/2	1/1	1/1	4		10			7		/ 2	6	11	10	3:27:14
7	JENSEN Jesper	8	10	18	56			1/1	1/1		1/2	7/14	3		6			12	4	14/3	1	3	4	3:26:07
8	RASMUSSEN Lars	3	8	11	73	1/1	100	0/1	0/1		7/8		1								1			1:04:13
9	CHRISTIANSEN Lars	7	44	58	76	23/24	96	1/2	9/16		11/16				1			4		1	5		1	5:47:22
10	MADSEN Lars Møller	1	1	4	25					1/1		0/3						1		/ 1				15:04
12	HENRIKSEN Peter	8																						8:35
13	SPELLERBERG Bo	5	8	15	53				0/1	2/2		6/12			2			13	2	8/7				1:43:47
14	KNUDSEN Michael V.	8	28	40	70			20/28	3/5	2/2	1/2	2/3	6		6			21	11	2/4	1	6	5	6:26:33
19	NØDDESBO Jesper	7	7	9	78			4/6		2/2	1/1							2		/ 4	2	2		1:42:34
21	JEPPESEN Lars Krogh	6	13	31	42			2/2				11/29	2	1	3			13	1	9/4			2	1:45:30
22	SØNDERGAARD SARUP Kasper	7	12	33	36						1/1	11/32						14	1	5 / 1	1		1	1:54:17
23	BOLDSEN Joachim R.	8	16	35	46				0/2	6/8	1/1	9/24	4		1			25	2	3/5	4	3	4	4:54:54
24	LINDBERG Hans	7	24	39	62	1/2	50	1/2	17/26	1/1	4/4	0/4						7	3	1/3	5		1	5:58:00
26	NIELSEN Kasper	8	13	23	57				0/1	0/1	9/14	4/7	1		4			9		/ 2	8	8	1	3:51:00
	Team												1							1				
	Totals		233	405	58	25/28	89	30/44	36/64	18/21	39/54	85/194	22	1	34		-	153	27	44 / 43	37	35	32	8:00:00

Na	Nama	М	Total			All Saves / Shots										
INO	Name	Р	Saves	Shots	%	7mP	7m%	6mC	Wing	ВТ	FB	9m	9m%	NS	NS%	
1	HVIDT Kasper	8	124	307	40	9/23	39	7/25	18/36	19/56	11/45	60/122	49	44/117	38	
12	HENRIKSEN Peter	8	1	11	9	0/5	0		0/1	0/2	1/3			0/3	0	
	Totals		125	318	39	9/28	32	7/25	18/37	19/58	12/48	60/122	49	44/120	37	

#### Attacks

Г.	Toom	All		Player Ma	jority	Player Mir	ority	Position At	tacks	FB		Ind. FI	3	Team FB		то	то %
	Team	G/Att.	%	G/Att.	%	G/Att.	%	G/Att.	%	G/Att.	%	G/Att.	%	G/Att.	%	10	10 %
	DEN	233/448	52	43/63	68	20/44	45	194/392	49	39/56	70	4/5	80	35/51	69	87	19

Leger	egend:								
G/S	Goals/Shots	%	Efficiency	6m	6-metre Shots	7m	7-metre Shots	9m	9-metre Shots
S/S	Saves/Shots	Wing	Wing Shots	FB	Fast Breaks	BT	Breaktroughs	EX	Exclusions
AS	Assists	TF	Technical Faults	ST	Steals	BS	Blocked Shots	TP	Time Played
YC	Yellow Cards	RC	Red Cards	n/a	not applicable	PL	Placement	MP	Matches Played
PR	Preliminary Round	QF	Quarterfinal	SF	Semifinal	GM	Gold Medal Match	BM	Bronze Medal Match
2Min	2 Minute Suspensions	DSQ	Disqualified						



## 8th MEN'S EUROPEAN HANDBALL CHAMPIONSHIP

#### **EURO2008**



## **Cumulative Statistics**

## DEN - Denmark After 8 Matches

#### OverView of Shot Distribution

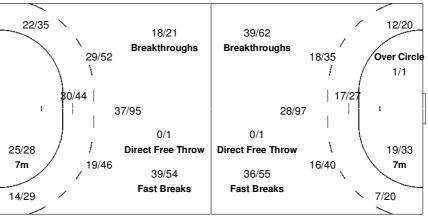
Players Goals / Shots

# **Team** Goals / Shots

22/31	18/22	30/43
26/38	0/2	22/45
52/71	17/19	46/69

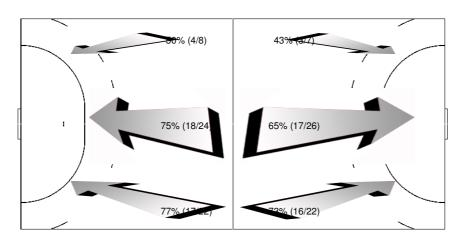
24-Missed 19-Post 22-Blocked





#### **Shot Distribution Fast Breaks**

## Offence Defence



## Goalkeepers

Saves / Shots

8/31	8/15	9/36
29/52	3/5	21/36
23/63	10/40	14/40

#### 1 HVIDT K

8/30	7/12	9/35
29/52	3/5	21/35
23/63	10/39	14/36

#### 12 HENRIKSEN P

	III (OLIVI	
0/1	1/3	0/1
		0/1
	0/1	0/4



## 8th MEN'S EUROPEAN HANDBALL CHAMPIONSHIP

#### **EURO2008**



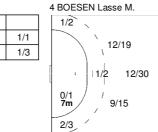
#### **Cumulative Statistics**

## DEN - Denmark After 8 Matches

# Players Shot Distribution Goals / Shots






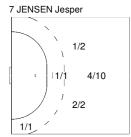


	4/4	4/4	8/12			
	5/8	0/1	5/7			
	7/10	0/1	8/12			
1-Missed4-Post 12-Blocked						
Fa	2/2 ast Break	s Bre	2/2 eakthroug	hs		

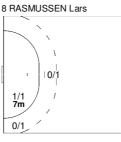




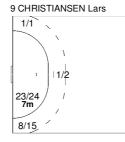
1/1 2/2 Fast Breaks Breakthroughs



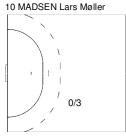
	1/1	0/1	2/2
	2/2		1/3
	2/2	1/1	1/2
	3-Missec	11-Post	
F	1/2 ast Break	s	

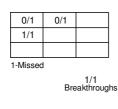


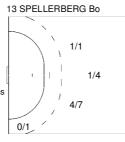
			3/3
	2/2	3/3	0/1
	1-Missed	1-Post	
Fa	7/8 ast Break	s	



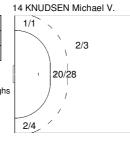
	4/5	4/4	7/8
	6/6		5/8
	13/16	1/1	4/6
	3-Missec	1-Post	
Fa	11/16 ast Break	s	



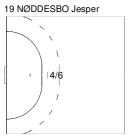


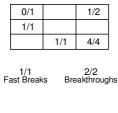


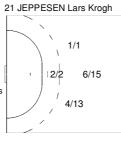
		2/2	
0/1		0/1	
3/5		3/4	
1-Missed	1-Post		
	Bre	2/2 eakthroug	ıh



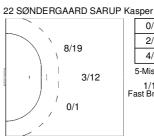
	3/3	5/5	0/1				
	2/3		4/6				
	3/6	7/8	4/6				
1-Missed1-Post							
F	1/2 ast Break	s Bre	2/2 eakthroug	h			







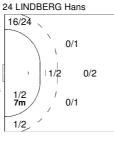
		2/3	
1/4		2/4	
3/3	2/2	0/1	
3-Missed4-Post 2-Blocked			



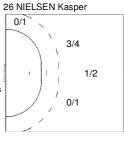
Naspei					
	0/	1	0/1	0/2	
	2/3	3		1/5	
	4/6	3		5/9	
5-Missed				1-Blocke	d
1/1 Fast Breaks					



		2/2	2/2	1/1	
		1/3		0/3	
		5/8	1/1	4/7	
		2-Missec	2-Post	4-Blocke	d
	Fa	1/1 ast Break	s Bre	6/8 eakthroug	hs
D	ired	0/1 ct Free Th	nrow		



	1/3	2/2	2/3	
	3/4	0/1	2/4	
	4/6	1/1	9/11	
2-Post 2-Blocked				d
F	4/4 ast Break	s Bre	1/1 eakthroug	hs



	4/5		2/4	
	2/2		1/3	
	3/4		1/1	
2-Missed1-Post 1-Blocked				
9/14 0/1 Fast Breaks Breakthroughs				hs